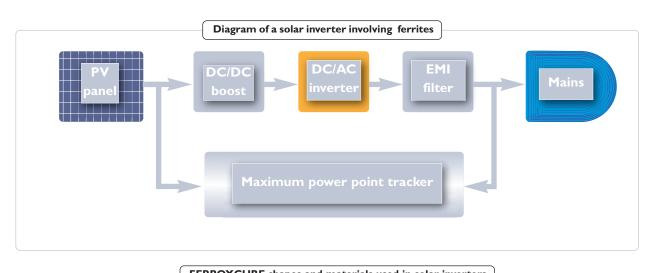
www.ferroxcube.com

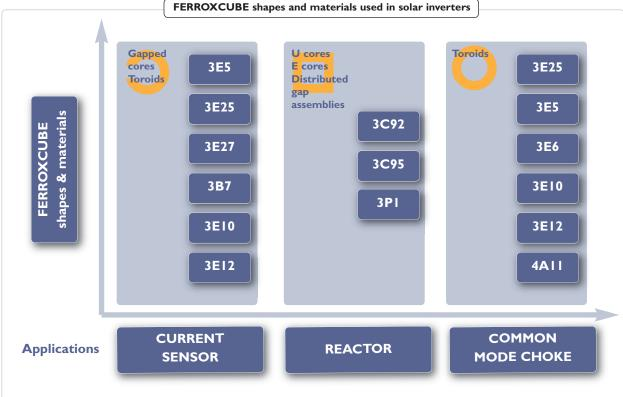
Ferroxcube ferrites in renewable energies

Ferroxcube ferrites have achieved great penetration in renewable energies market thanks to its leadership in materials and shapes. The constant adaptation to the latest technologies is one of our main assets. Power generation from the source to the mains, or power conversion, implies the use of different types of ferrites, especially in the case of solar inverters. Besides, we are working to offer outstanding solutions for the forthcoming development and expansion of renewable energy

sources such as solar and wind power, as well as hybrid technologies.

This application note shows what type of Ferroxcube materials and shapes are suitable for each part of the inverter, and some of their features.





Australia: Contact Ferroxcube Taiwan Tel. +886 3 599 5886, Fax: +886 3 599 5882

Austria: Contact Ferroxcube Germany Tel: +49 40 52728 302, Fax: +49 40 52728 308

Benelux: Contact Ferroxcube Germany Tel: +49 40 52728 302, Fax: +49 40 52728 308

Bosnia: Contact Ferroxcube Italy Tel: +39 02 660454 69, Fax: +39 02 612917 39

Brazil: Richardson Electronics, Sao Paulo Tel: +55 11 5186 9672, Fax: +55 11 5186 9678

Canada east: Contact Ferroxcube, USA Tel: +1 (915) 599 2328, Fax: +1 (915) 599 2555

China: Ferroxcube South of China Tel: +86 769 87382420, Fax: +86 769 87339561 Ferroxcube Suzhou Tel: +86 512 68095048, Fax: +86 512 68097128

Colombia: Richardson Electronics Tel: +57 1 636 1028, Fax: +57 1 636 1005

Croatia: Contact Ferroxcube Italy Tel: +39 02 660454 69, Fax: +39 02 612917 39

Czech Republic: Contact Ferroxcube Poland Tel: +48 46 834 00 07, Fax: +48 46 834 00 35

Denmark: Contact Ferroxcube Germany Tel: +49 40 52728 302, Fax: +49 40 52728 308

Finland: Contact Ferroxcube Germany Tel: +49 40 52728 302, Fax: +49 40 52728 308

France: Ferroxcube France, SURESNES Tel: + 33 (0) 1 46 14 87 91, Fax: + 33 (0) 1 46 14 87 92

Germany: Ferroxcube Germany, HAMBURG Tel: +49 40 52728 302, Fax: +49 40 52728 308

Greece: Contact Ferroxcube Italy Tel: +39 02 660454 69, Fax: +39 02 612917 39

Hungary: Contact Ferroxcube Poland Tel: +48 46 834 00 07, Fax: +48 46 834 00 35

Indonesia: Contact Ferroxcube Singapore Tel: +65 6244 7815, Fax: +65 6449 0446

Ireland: Contact Ferroxcube Germany Tel: +49 40 52728 302, Fax: +49 40 52728 308

Israel: Arrow\Rapac Ltd., PETACH TIKVA Tel: +972 3 9203480, Fax: +972 3 9203443

Italy: Ferroxcube Italy, CINISELLO BALSAMO (MI) Tel: +39 02 660454 69, Fax: +39 02 612917 39

Korea: Contact Ferroxcube Taiwan Tel: +886 3 599 5886, Fax: +886 3 599 5882

Malaysia: Contact Ferroxcube Singapore Tel: +65 6244 7815, Fax: +65 6449 0446

Mexico (excl. Baja): R.V. Componentes, Guadalajara, MX. Tel: +52 (33) 3165-5570 Fax: +52 (33) 3165-4663

Montenegro: Contact Ferroxcube Italy Tel: +39 02 660454 69, Fax: +39 02 612917 39

New Zealand: Contact Ferroxcube Taiwan Tel: +886 3 599 5886, Fax: +886 3 599 5882

Norway: Contact Ferroxcube Germany Tel: +49 40 52728 302, Fax: +49 40 52728 308



Philippines: Contact Ferroxcube Singapore Tel: +65 6244 7815, Fax: +65 6449 0446

Poland: Ferroxcube Polska, SKIERNIEWICE Tel: +48 46 834 00 07, Fax: +48 46 834 00 35

Portugal: Contact Ferroxcube Hispano Ferritas S.A., SPAIN Tel: +34 949 247 153, Fax: +34 949 247 146

Romania: Contact Ferroxcube Poland Tel: +48 46 834 00 07, Fax: +48 46 834 00 35

Russia: Contact Ferroxcube Poland Tel: +48 46 834 00 07, Fax: +48 46 834 00 35

Serbia: Contact Ferroxcube Italy Tel: +39 02 660454 69, Fax: +39 02 612917 39

Singapore: Ferroxcube Singapore, SINGAPORE Tel: +65 6244 7815, Fax: +65 6449 0446

Slovak Republic: Contact Ferroxcube Poland Tel: +48 46 834 00 07, Fax: +48 46 834 00 35

Slovenia: Contact Ferroxcube Italy Tel: +39 02 660454 69, Fax: +39 02 612917 39

South-Africa: Contact Ferroxcube Germany Tel: +49 40 52728 302, Fax: +49 40 52728 308

Spain: Ferroxcube Hispano Ferritas, GUADALAJARA Tel.: +34 (949) 247 153, Fax: + 34 (949) 247 146

Sweden: Contact Ferroxcube Germany Tel: +49 40 52728 302, Fax: +49 40 52728 308

Switzerland: Contact Ferroxcube Germany Tel: +49 40 52728 302, Fax: +49 40 52728 308

 Taiwan: Ferroxcube Taiwan, HSINCHU

 Tel: +886 3 599 5886, Fax: +886 3 599 5882

Turkey: Contact Ferroxcube Italy Tel: +39 02 660454 69, Fax: +39 02 612917 39

United Kingdom: Contact Ferroxcube Germany Tel: +49 40 52728 302, Fax: +49 40 52728 308

United States: Ferroxcube USA, EL PASO (TX) Tel: +1 915 599 2328/2533, Fax: +1 915 599 2555

For all other countries apply to closest regional sales office:

 HAMBURG, Germany Tel: +49 40 52728 302, Fax: +49 40 52728 308 e-mail: saleseurope@ferroxcube.com

EL PASO (TX), USA Tel: +1 915 599 2328/2533, Fax: +1 915 599 2555 e-mail: salesusa@ferroxcube.com

 HSINCHU, Taiwan Tel: +886 3 599 5886, Fax: +886 3 599 5882 e-mail: salesasia@ferroxcube.com

© Ferroxcube International Holding B.V. 2010 All rights are reserved. Reproduction in whole or in part is prohibited without the prior written consent of the copyright owner. The information presented in this document does not form part of any quotation or contract, is believed to be accurate and reliable and may be changed without notice. No liability will be accepted by the publisher for any consequence of it sue. Publication thereof does not convey nor imply any license under patent- or other industrial or intellectual property rights.

Date of Release: March 2010

Visit our web-site for the latest information on new products, application info as well as updated phone- and fax numbers

Internet: www.ferroxcube.com

Printed in Spain 9930 030 00011

A YAGEO COMPANY

FERROXCUBE FERRITES IN RENEWABLE ENERGIES: SOLAR INVERTERS





Energy storage inductors

The DC/DC converter supplies a continuous and stable voltage to the inverter in order to guarantee the minimum voltage level required to make the conversion possible. This implies to step up the voltage level provided by the cells. An energy storage element such as an inductor is required at this point. If galvanic isolation between the grid and the panels is needed, the DC/DC implements a transformer as a part of the boost converter.

The other inductive element of the power conversion process is the reactor, whose function is to smooth the output of the DC/AC module in order to provide the AC power signal to the grid. Inverter inductors must withstand high current and require large inductance. Consequently, the key parameter of reactors is their energy storage capability (dependent on the inductance and the current through the inductor), defined by

 $W = LI^2 = B_{sat}H_{sat}V_e$ Energy

Materials

In order to optimize the energy, two types of materials are suggested:

• Ferrites: large cross section with gap, preferably distributed along the magnetic path length; in this way the Hsat

is increased. 3C92 is optimal. 3C95, 3C97 are also possible.

• High saturation materials: new 3PI material, with very high Bsat and Hsat.

The advantage of ferrites over 3P1 is that losses are significantly lower, thus the efficiency of the equipment is improved. On the other hand, 3PI has very high Bsat, and the size of the core can be much smaller, hence cheaper and lighter. The final choice depends on the design conditions and preferences.

Shapes

Optimal shape must be chosen to optimize:

- Ease of winding • Core manufacturability
- Cooling
- Performance

Taking all these factors into account, Ferroxcube provides designers with the most suitable shape for each application, as well as support for new custom designs.

Material characteristics for reactors

3C92: The perfect combination of high saturation and low losses

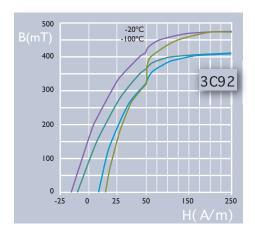


Fig. 1: Typical B-H loops

3C95: Stability with temperature and the lowest power losses

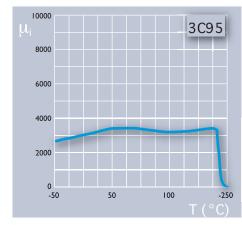


Fig. 3: Initial permeability versus temperature

3PI: The lowest €/(Tesla·kg) in the market

3P1 features	
Permeability	110
Density (g/cc)	7.3
Saturation flux density (T)	1.45
€/(T kg)	5.5

Fig. 5: Main 3P1 features

FLEXIBILITY OF SHAPES • Core stacking to VARIETY OF increase Ae MATERIALS Different gapped • Low power losses at shapes a wide range of • U cores, E cores, temperature assembled cores. High Bsat materials customized shapes

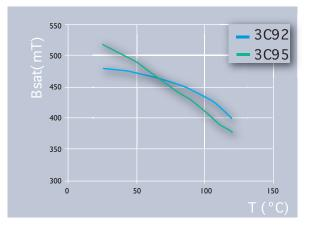


Fig. 2: T. Saturation flux density with temperature for different Ferroxcube power materials.

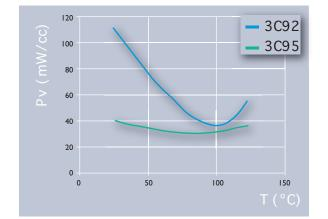


Fig. 4: Power losses with temperature, measured at 25 khz, 250mT

Common mode chokes

The inverter requires protection against EMI noise coming from the long lines connecting the generators. At the same time it has to comply with EMC regulations, delivering a clean noise free power signal, and removing the switching harmonics.

The core shape used for this function is a big high permeability toroid. It requires high permeability because the harmonics are low frequency, in the range of 10 kHz to several hundreds. The size is big so as to allow winding with thick wire and withstand high currents. The higher the permeability and the bigger the core, the lower the number of turns in the winding, and thicker wires are possible, thus lower level of Copper losses. Ferroxcube supplies large quantities of these cores to inverter manufacturers winding houses. Preferred materials are 3E5, 3E6, 3E25 for lower frequencies, and 4A11 for high frequency noise. New materials 3E10 and 3E12, with higher permeability and tighter tolerance are also recommended for this part of the inverter.

Typical materials for common mode choke

The following charts show impedance versus frequency for different materials. Material selection should be done based on the aforementioned application parameters.

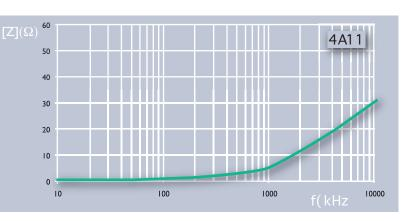


Fig. 7: Impedance as a function of frequency measured on a coated toroid of Ø36xØ23xh15mm

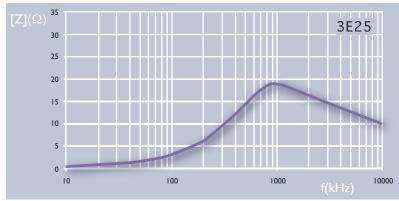


Fig. 8: Impedance as a function of frequency measured on a coated toroid of Ø36xØ23xh15mn

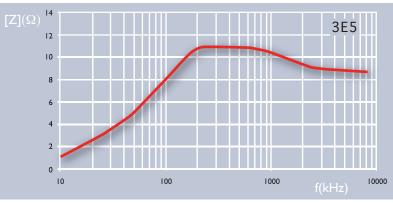


Fig. 9: Impedance as a function of frequency measured on a coated toroid of Ø36xØ23xh15mr

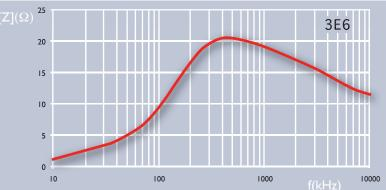
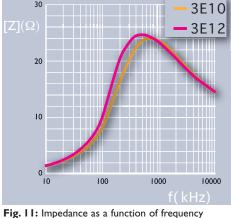


Fig. 10: Impedance as a function of frequency measured on a coated toroid of Ø36xØ23xh15mm



measured on a toroid of Ø25Ø15xh10mm




Fig. 6: Comparative of €/T with other materials



